

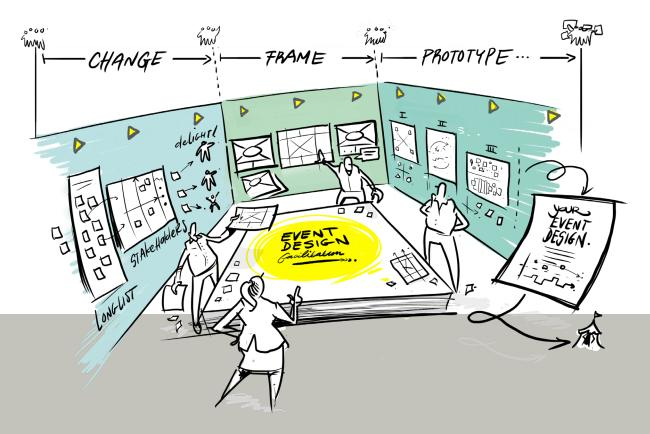


EVENT DESIGN CERTIFICATE PROGRAM

#### WHY USE THE EVENT DESIGN USING THE EVENT CANVAS™ METHODOLOGY?

Event owners are faced with the need of change and can get frustrated by understanding how to implement that with their events. We use the 3 stage Event Design using the Event Canvas Methodology that we teach Event teams or work with them directly on applying it in their organisation.

It allows them to get grip on how their own events create value and how to measure success through behavior change. Ultimately through applying the methodology their teams become change makers and confident leaders of event design in their own organisation.



# OVERVIEVV EDC TRAINING LEVELS

### **EDC LEVEL 1**

Interactive 8 hour introduction to Event Design using the #EventCanvas<sup>™</sup> Methodology as a basic skillset, including Stakeholder Analysis, Empathy Mapping, and using the Event Canvas for basic prototyping. After this course, you will have experienced what it's like to be on an Event Design Team. You will be able to apply the #EventCanvas to articulate how your event can change behavior of the stakeholders.

### EDC LEVEL 2

Extended interactive 16 hour program in applying the Event Design using the #EventCanvas<sup>™</sup> Methodology as a team. In addition to the Level 1 elements, you will gain experience with the Stakeholder Alignment Canvas, the Event Delta and prototyping and the Event Design Facilitation Kit<sup>™</sup>, a toolkit with facilitation and role cards to enhance and stimulate team collaboration.

### EDC LEVEL 3: BECOME CED

Immersive 24 hour training program with a 6 months coaching period that will result in proficiency as a facilitator in the Event Design using the #EventCanvas<sup>™</sup> Methodology and obtaining the CED designation (Certified Event Designer). In addition to applying the methodology to an event of your choice, you will be challenged to facilitate and enhance team alignment, prototyping and application of the Event Canvas. Upon completion, you will be equipped to guide a team through the full process enabling you and your team to create impactful events strategically within a set time.



EVENT DESIGN CERTIFICATE PROGRAM



EVENT DESIGN CERTIFICATE PROGRAM



CERTIFICATE PROGRAM

# DISCOVER & EXPLORE EDC LEVEL 1



CERTIFICATE PROGRAM

#### THE PROGRAM

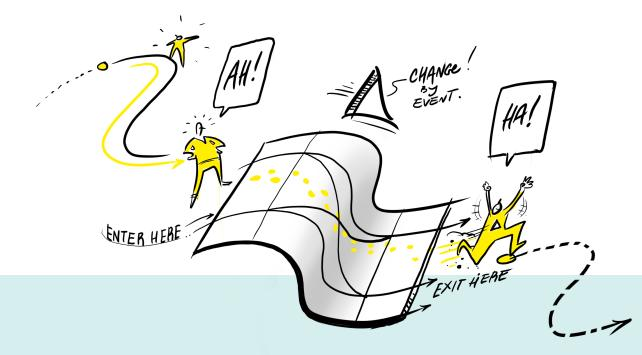
Experience being in an event design team. Apply the Event Design using the Event Canvas<sup>™</sup> Methodology on a case study. Explore Empathy Mapping. Identify the CHANGE of behavior per stakeholder. Then FRAME the event design challenge by locking in all the design constraints. Articulate the change required and then prototype various event designs. Come full circle as a team having applied the Event Design using the Event Canvas methodology with 6 roles and the Facilitation Kit.

#### YOU WILL LEARN TO

- Apply the Empathy Map, Event Canvas and Event Delta to analyse stakeholder behavior as a team member
- Prototype Event Designs to articulate the narrative of the event design
- Be able to articulate the purpose of Event Design using the Event Canvas<sup>™</sup> Methodology to demonstrate the value of an event

#### **PRACTICAL INFORMATION**

Duration	1 day (8 hours) in-person training
Language	English, German, French, Spanish,
	Portuguese, Italian, Finnish, Swedish,
	Russian
Certificate	EDC Level 1 Mastery Certificate
	of Attendance
CEU	8 Continuing Education Units
Registration	www.edco.events
Questions?	Contact us at mail@edco.global



# ALIGN & COLLABORATE EDC LEVEL 2



CERTIFICATE PROGRAM

#### THE PROGRAM


Deliver an event design as a design team. Apply the Event Design using the Event Canvas<sup>™</sup> Methodology to a project. Use the Stakeholder Alignment Map. Explore the pre- and post event Empathy Map for multiple stakeholders. Identify the CHANGE of behavior per stakeholder. Then FRAME the event design challenge by locking in all the design constraints. Define the design goal using the Event Delta. Articulate the change required and then prototype various event designs. Come full circle as a team having applied the Event Design using the Event Canvas methodology with 6 roles and the Facilitation Kit.

### YOU WILL LEARN TO

- Apply the Stakeholder Alignment Canvas, Empathy Map, Event Canvas and Event Delta to analyse stakeholder behavior as a team member
- Prototype Event Designs to articulate the narrative of the event design
- Be able to apply Event Design using the Event Canvas Methodology to demonstrate the value of an event

### **PRACTICAL INFORMATION**

Duration	2 days (16 hours) in-person training
Language	English, German, French, Spanish,
	Portuguese, Italian, Finnish, Swedish,
	Russian
Certificate	EDC Level 2 Mastery Certificate
	of Attendance
CEU	16 Continuing Education Units
Registration	www.edco.events
Questions?	Contact us at mail@edco.global



# FACILITATE & LEAD EDC LEVEL 3



CERTIFICATE PROGRAM

#### THE PROGRAM

Learn how to lead a team in applying the Event Design using the Event Canvas<sup>™</sup> Methodology to your Event Design. Use the Stakeholder Alignment Map. Explore the pre- and post event Empathy Map for multiple stakeholders. Identify the CHANGE of behavior per stakeholder. Then FRAME the event design challenge by locking in all the design constraints. Define the design goal using the Event Delta. Articulate the change required and then prototype various event designs. Come full circle as a team having applied the Event Design using the Event Canvas methodology with 6 roles and the Facilitation Kit.

#### PRACTICAL INFORMATION

Duration 3 days (24 hours) in-person + 6 months online project work Language English Certificate EDC Level 3 of Mastery Certificate of Attendance / Achievement (upon completion of the Event Design Project)

	level Event Design success and accelerated growth
	6
•	Lead a team through the Stakeholder Alignment

YOU WILL LEARN TO

Lead a team through the Stakeholder Alignment Canvas, Empathy Map, Event Canvas and Event Delta and Prototyping Canvas as a facilitator

Identify and overcome obstacles to obtain next

- Prototype Event Designs to articulate the narrative of the event design
- Ability to facilitate a team through the Event Design using the Event Canvas<sup>™</sup> Methodology to demonstrate the value of an event

Designation CEU	CED - Certified Event Designer 24 Continuing Education Units (EIC)
Registration	www.edco.events
<b>Questions?</b>	Contact us at mail@edco.global



The EDC program is facilitated by Ruud Janssen and Roel Frissen, creators of the #EventCanvas

EVENT DESIGN collective

# DEVELOP & MASTER EDC MASTERMIND



#### THE PROGRAM

Designed to develop your potential to become twice as successful in using the Event Design using the #EventCanvas methodology and to improve your business performance. The EDC MasterMind Program is designed for CED-Certified Event Designers and advanced practitioners. The EDC MasterMind will consist of a 3 day program onsite followed by a series of MasterMind sessions to become a Trusted Advisor in collaboration with your fellow EDC MasterMinds and coaches Paul Rulkens, Roel Frissen, Ruud Janssen and Dennis Luijer. The curriculum is based on the proven methodology featuring the latest case studies and content from real world Event Designs created using the #EventCanvas.

### PARTICIPANTS LEARN TO

- Identify and overcome obstacles to obtain next level Event Design success and accelerated growth
- Frame the value of their work as an Event Designer and increase their execution power
- Be courageous leaders with the ability to perform seamless teamwork to deliver faster innovation
- Facilitate teams to make massive improvements in precious executive time use
- Make proposals and prototypes which are accepted every time and learn to overcome time claim & price objections
- Attract more of the perfect projects
- Setup a referral engine
- Get first hand insights from consultancy practices and the latest event design case studies from the real business world

#### PRACTICAL INFORMATION

Duration	3 days onsite + post event MasterMind Hot Seat sessions online
Language Certificate	post event English EDC MasterMind Level 5 of Mastery Certificate of Attendance

CEU	24 Continuing Education Units
	(EIC)
Pre-requisite	CED (level 3) certified or equivalent
Registration	by invitation only www.edco.events
Questions?	Contact us at mail@edco.global
	-



IN COLLABORATION WITH PAUL RULKENS

'If you don't face big obstacles, you're goals probably aren't big enough.'

EVENT DESIGN collective

## ACCREDITED TRAINERS



EVENT DESIGN CERTIFICATE PROGRAM



Roel Frissen, CMM



Alissa Hurley, CMM, DES, CED



Mauricio Magdaleno, CED



Ruud Janssen, CMM, DES



Marga Groot Zwaaftink, CED



Rachel Ramos, CED



Angeles Moreno, CED



Andrea Vernengo, CED



Erno Ovaska, CED



Gerrit Jessen, CMP, CMM, CED



Vincent Roux, MBA, CED



Tanya Spournova, CED



### EVENT DESIGN collective

# EVENT DESIGN COLLECTIVE



#### WHO ARE WE?

Event Design Collective GmbH is an organisation operating as a training and consulting company around the globe based in Switzerland with representations in 14 countries in Europe, Americas & Asia. Launched by entrepreneurs Ruud Janssen and Roel Frissen in 2014, the #EventCanvas is a methodology and visual prototyping tool that can be used by planning professionals and event owners to improve their current and future events. Industry adoption of the methodology has grown exponentially becoming the gold standard Event Design methodology. This has sparked an expanding network of licensees, with a global community of practitioners with training & resources available in multiple languages.

#### WHAT IS THE EVENT DESIGN USING THE #EVENTCANVAS™ METHODOLOGY?

The #EventCanvas is a strategic management template for developing new or documenting existing events and conference models. Building a thorough #EventCanvas can be achieved through a 3 stage Event Design using the Event Canvas Methodology where the team involved in the event systematically analyses, designs and outlines the inputs for the components of a successful event. The methodology is intended to stimulate the creation of a common visual language that results in the ability for event owners to tell their event story in 60 seconds or less.



#### WHY COMPLETE TRAINING?

Completing in-person training with the Event Design Collective will give you the invaluable tools and methodology proficiency to raise your events to the next level. Additionally, you will be able to meet and collaborate with a powerful network of event designers from around the world. Whether you complete a training unit with your team or alone, the common visual language is a professional investment that is translatable into events worth attending in the future.

